### **Combinant nv**



The Intermodal "open access" terminal in the port of Antwerp.



#### Table of content

















### Joint venture













Combinant

Total investment for building the terminal Exploitation of the terminal











#### **Partners**







Largest Chemical production site in Belgium.

Total cargo flow 2010 18,4 million ton.

- 68% ship
- 15% road
- 3,5% intermodal
- 14% pipelines
- 3% rail

BASF Antwerpen wants to reduce the proportion of road transportation in favour of rail transportation to achieve a sustainable 'supply chain

#### Hupac

- 100 trains per day
- 690.251 road consignments
- 5.629 rail platforms
- 10 owned terminals
- 405 employees

Hupac wants to support extra terminal capacity for future growth.

#### **IFB**

- •100% daughter of SNCB logistics.
- Specialist in Intermodal transport
- Terminal operator

IFB is a large player in railway terminals in the port of Antwerp and has built-up an important knowhow in intermodal transportation.







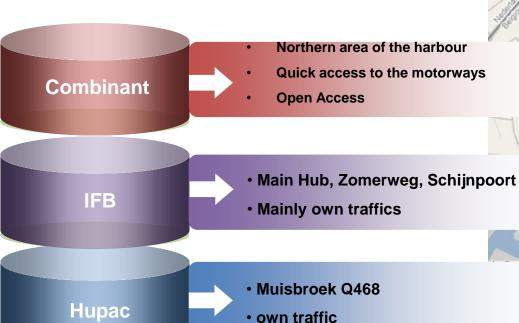


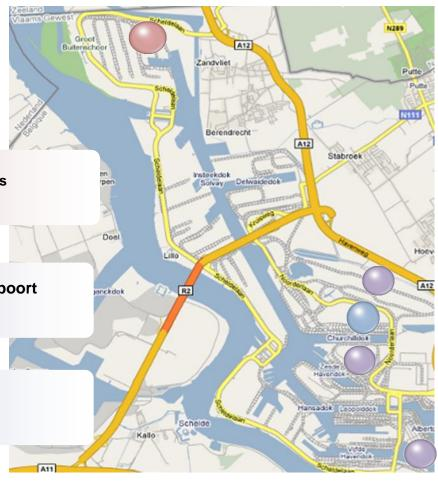


### Location













own traffic

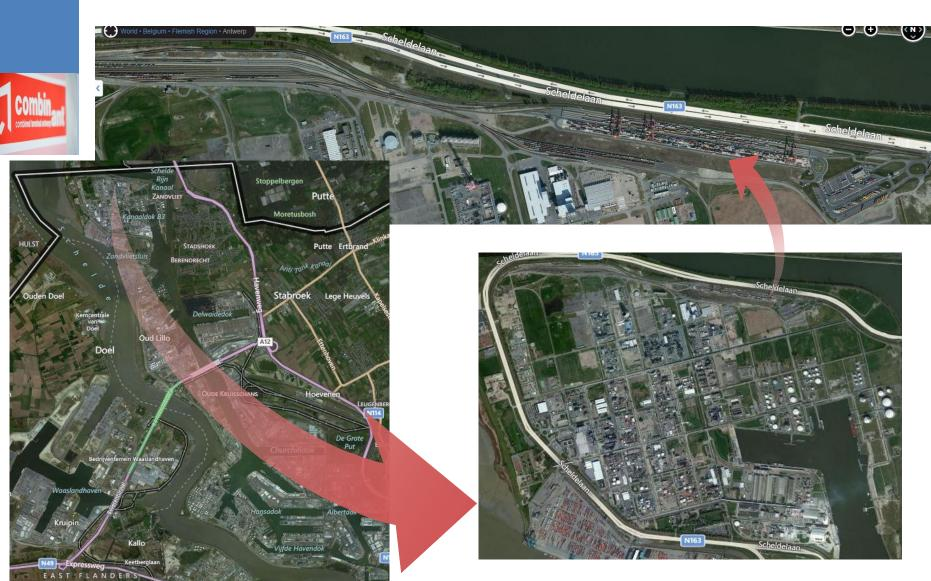






# Location















# Key figures





Total Investment 28,6m

EFRO: 4,3m

Flemish

government: 4,5m







5 rail tracks 620m 3 RMG's 900 TEU storage Parking 70 trailer



- 20 till 24 trains per day
- 150.000 units on yearly base
  - 30 till 40 new jobs created









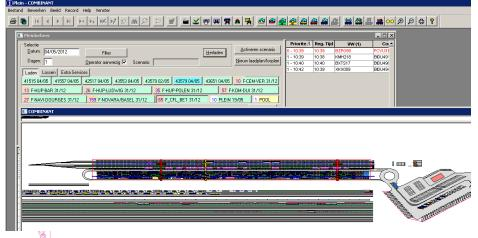


# Key figures














- Detailled Pictures from Truck and rail
- overview of terminal
- Real time IT system with EDI
- Real time Graphical Lay out of the terminal

















# Train program



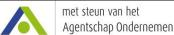


#### **Train program Combinant**

Destination	Operator	Roundtrips per week
Schwarzheide	Hupac	5 times
Bettembourg / Le Boulou	CFL	5 times
Barcelona	Hupac	3 times
Novara	Quadrum	5 times
Ludwigshafen	Hupac	5 times
Verona	Cemat	3 times
Duisburg	Kombiverkehr	3 times
Dourges	Naviland	3 times











# European Destinations







Visit our website for detailled information about all destinations at www.combinant.be











## Market Outlook





- availability of transport
- Traffic jams
- Truck and driver shortages
- Economics
- Price and service pressure on existing government
- Increasing Fuel prices
- Environment
- CO2 emission taxation
- Toll Payment for use of road infrastructure
- Safety
- Goods are transported more safer by rail then truck.









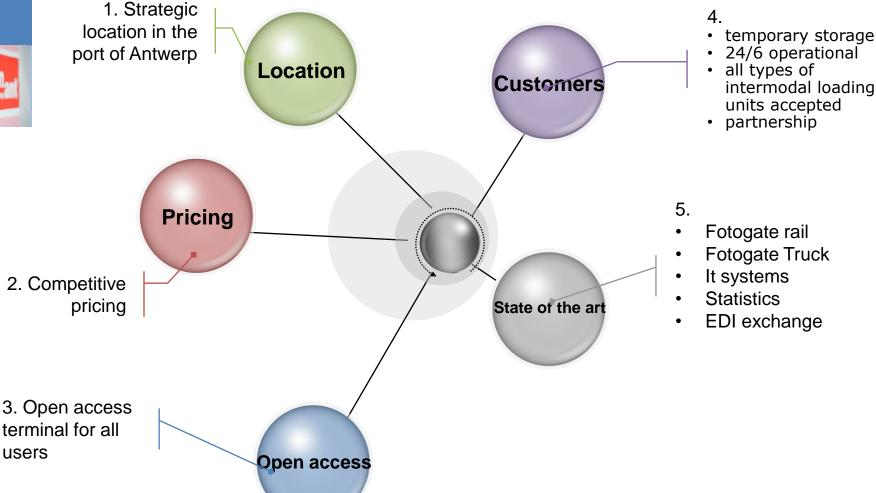




# Strenghts













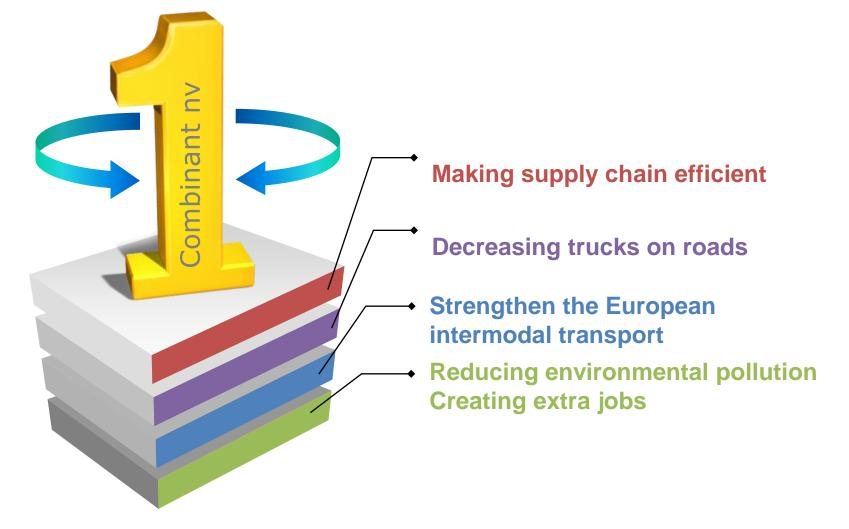




### Conclusion















# Thank You!



www.combinant.be